Deck Plans • CARNIVAL ADVENTURE

ACCOMMODATIONS SYMBOL LEGEND

- ★ Twin Beds do not convert to a King Bed
- ► King Bed does not convert to Twin Beds
- ★ 2 Twin Beds (convert to King) and Single Sofa Bed
- 2 Twin Beds (convert to King) and 1 Upper Pullman
- * 2 Twin Beds (convert to King) and 1 Upper Pullman (Beds do not convert to King when Pullman in use)
- All accommodations are non-smoking. 2 Twin Beds (convert to King), Single Sofa Bed and 1 Upper Pullman
 2 Twin Beds (convert to King) and Double Sofa Bed
- Stateroom features and layouts may vary. Deck plan is subject to change. 2 Twin Beds (convert to King) and 2 Upper Pullmans

= 2 Twin Beds (convert to King), Single Sofa Bed with Convertible Bunk

↔ King Bed (does not convert to Twin Beds) and Double Sofa Bed

2 Twin Beds (convert to King) and 2 Upper Pullmans (Beds do not convert to King when Pullmans in use)

Connecting staterooms (ideal for families and groups of friends)

Accessible staterooms are available for guests with disabilities. For details, please contact: For US guests: Call Guest Access Services at 1-800-438-6744 ext. 70025, or visit https://www.carnival.com/about-carnival/special-needs For Australia and New Zealand guests: Call the Carnival Reservations Department, Guest Services: Australia 13 31 94; New Zealand 0800 442 095.

EL EL EL EL

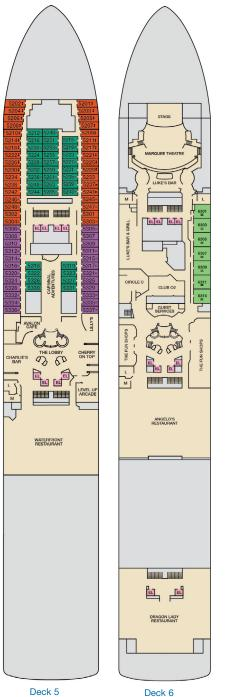
10418 10419*

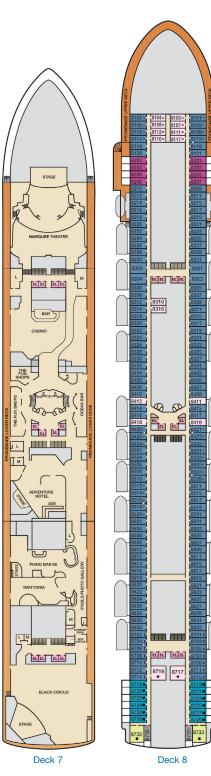
Deck 10

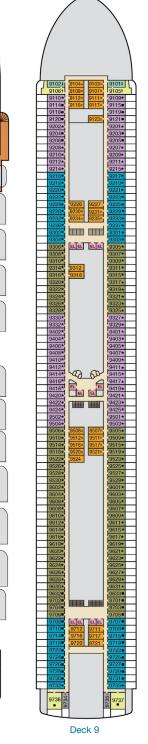
10312

CATEGORIES

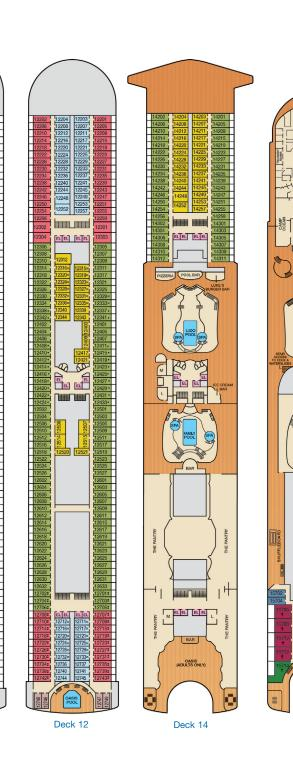




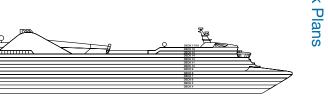




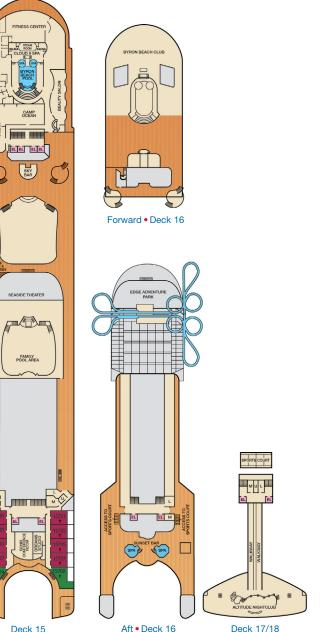




Deck 5



Gross Tonnage: 108,865 Length: 951 Feet Beam: 118 Feet Cruising Speed: 20 Knots Guest Capacity: 2,636 (Double Occupancy) Total Staff: 1,100 Registry: The Bahamas



CARNIVAL ADVENTURE

Deck

Deck 15