Deck Plans • CARNIVAL SPLENDOR®

HURRY,

ACCOMMODATIONS SYMBOL LEGEND

- ▲ Twin Bed and Single Sofa Bed
- ★ 2 Twin Beds (convert to King) and Single Sofa Bed
- 2 Twin Beds (convert to King) and 1 Upper Pullman 2 Twin Beds (convert to King) and 2 Upper Pullmans
- 2 Twin Beds (convert to King), Single Sofa Bed and 1 Upper Pullman
- † 2 Twin Beds (convert to King) and Double Sofa Bed
- 2 Twin Beds (convert to King), Single Sofa Bed with
- ◆ Stateroom with 2 Porthole Windows
- Connecting staterooms (ideal for families and groups of friends)
- * Twin Beds do not convert to a King Bed. U Unisex Wheelchair Accessible Restroom
- All accommodations are non-smoking.

Stateroom features and layouts may vary. Deck plan is subject

Accessible staterooms are available for guests with disabilities. For details, please contact: For US guests: Call Guest Access Services at 1-800-438-6744 ext. 70025, or visit

https://www.carnival.com/about-carnival/special-needs.aspx For Australia and New Zealand guests: Call the Carnival Reservations Department, Guest Services: Australia 13 31 94; New Zealand 0800 442 095.

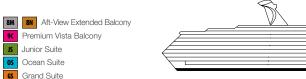




6B 6C Ocean View Scenic Ocean View

Scenic Grand Ocean View

8B 8C 8D 8E 8F Balcony



Premium Vista Balcony

Junior Suite

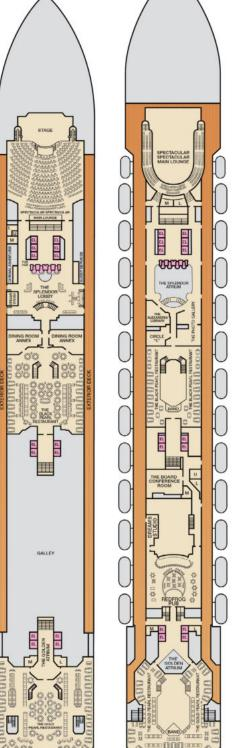
Ocean Suite

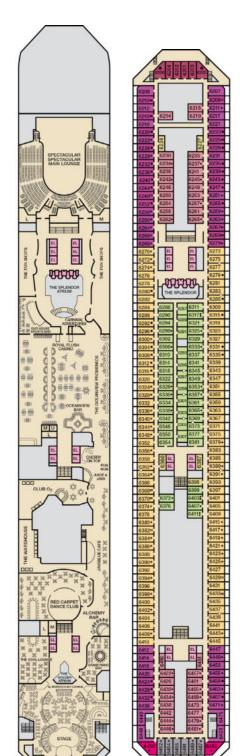
Grand Suite

Captain's Suite

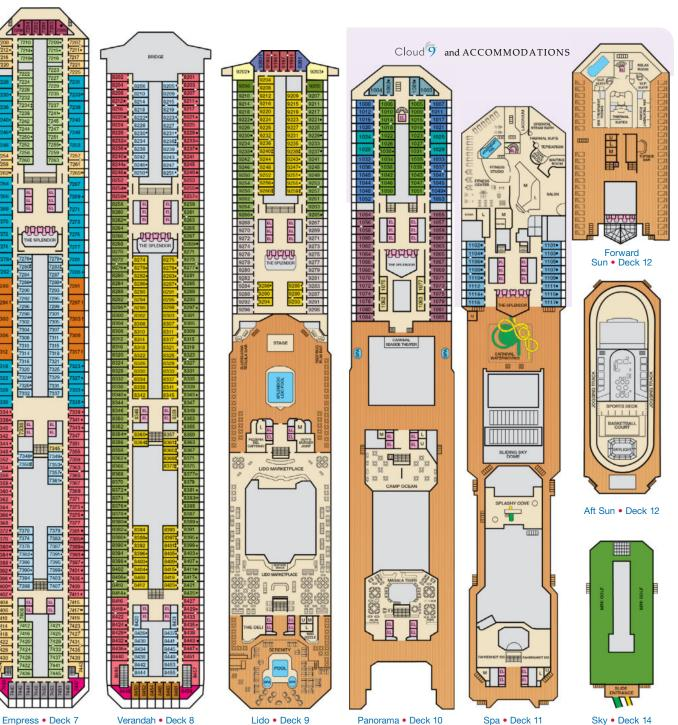
Gross Tonnage: 113,300 Length: 952 Feet Beam: 116 Feet Cruising Speed: 21 Knots Guest Capacity: 3,012 (Double Occupancy) Total Staff: 1,150 Registry: Panama











Interior 65 Ocean View (obstructed views) 85 8P Balcony 55 Suite Spa accommodations include private access, special amenities and priority reservations at the Cloud 9 Spa.



Main • Deck 2

Lobby • Deck 3

Atlantic • Deck 4

Promenade • Deck 5

Upper • Deck 6